



1. Length: 1ft, 2ft, 3ft, 4ft, 5ft, 6ft, 8ft

2. PF>0.9 3. THD<20%

4. Life Span: 50,000 hours

5. Temperature range: -10° to 45°

6. Energy efficiency class: A

7. Input Voltage: AC120V / AC100-277V / AC100-240V

PREMIUM







Techplex www.techplex.net.au



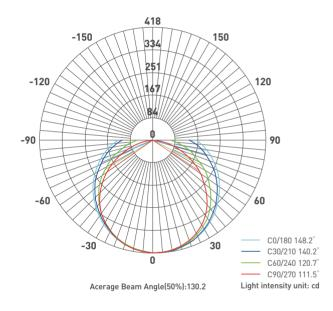
(4). Screws

(5). Mounting clips

## **Product Description**

Single T5 integrated light with high-efficiency light engine for long life and excellent color to ensure the quality of the lighting. It can be connected to an optional cable or connector.

### **Light Distribution Curve**



#### **Product Features**

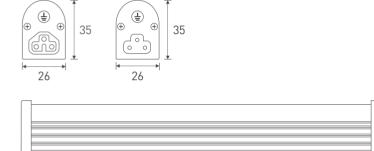
- Patent Male-female linkable design
- Seamless & No Dark in-line connection
- 0.8mm aluminum housing for excellent heat dissipation
- Heat protection system, with excellent internal driver
- Enjoy Hassle-free, safe and easy Installation



# **Application**

- Micro-greens Cultivation, Seedlings, Sprouts
- Indoor Plants, Cloning, Vegetation, Propagation

## Product Line Drawing (Size:mm)



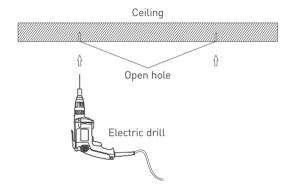
570 / 876 / 1180 / 1481 / 1746 /2356

# **Specification**

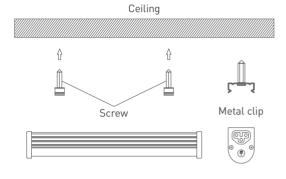
CRI: >80			CCT: 6500K				Material: AL+PC	
Model	Size	Power	Pc Cover	Lumens (lm) ±10%	Pc Cover	Lumens (lm) ±10%	Package	
Techplex T5 600mm - 7W	2ft	7W	Frosted	770	Clear	840	780x175x230 (mm) 25pcs/ctn	
Techplex T5 1200mm -15W	4ft	15W	Frosted	1650	Clear	1800	1390x175x230 (mm) 25pcs/ctn	

## **Steps Of Installation**

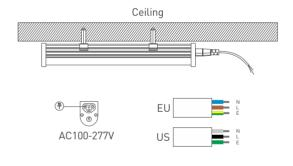
- To avoid electric shock, maintenance and installation should only be carried out by a professional electrician
- Before installation, turn off the power to make sure safety
- Follow the diagram for below for proper installation



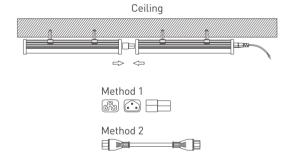
(1). Make a right position and screw hole.



(2). Fixed the clips between ceiling and light with screws.



(3). Fixted rotatable clips & fixture with tighten screws.



(4). Connected up by connector, done.

## Warning

- The integrated tubes can be connected less than total 200W.
- Please use it under correct input power range.
- Triac dimmable available.
- Do not use in the outdoor environment.
- If the product does not operate properly, check the wire connection after the power cut off.